

**Acquisition of** Xi'an Seastar Distribution Centre, China

15 March 2007

# maple Tree logisticstrust



## **Agenda**

#### Details of the property:

Xi'an Seastar Distribution Centre, No. 20 Mingguang Road, Economic and Technologic Development Zone, Xi'an, Shan'xi Province, People's Republic of China

#### Impact on MapletreeLog

- Acquisition is DPU-accretive
- Tenant concentration
- Asset mix
- Average lease duration
- Unexpired lease of underlying land
- Geographical allocation of portfolio

### Xi'an Seastar Distribution Centre



The property comprises two buildings: a single-storey warehouse with a four-storey office and a two-storey warehouse.

It is located about 25 minutes' drive from the city centre of Xi'an and the airport.

- Purchase Price : RMB90.0 million (S\$17.8 million)
- Appraised value : RMB106.0 million (S\$20.9 million) by Savills Valuation and Professional Services Limited dated 14 March 2007
- Land tenure: 50 years from June 2005
- Land area: 29,883.6 sqm (approx.)
   GFA: 23,175.9 sqm (approx.)
   Lettable area: 23,175.9 sqm (approx.)
- Lease terms : Sale and Leaseback to Xi'an Seastar Supermarket Co for 7 years
- Outgoings: Property maintenance expenses borne by tenant.

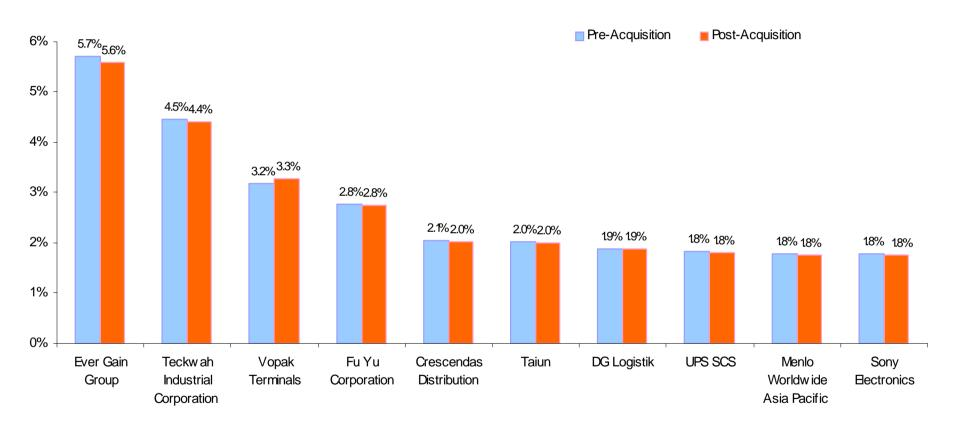
# **Acquisition is DPU-accretive**

	Xi'an Seastar Distribution Centre
Total Return (over 10 years)	10.92%
DPU impact <sup>1</sup> (proforma annualised impact)	0.03 Singapore cents

<sup>1.</sup> Assuming MapletreeLog had purchased, held and operated the property for the whole of the financial year ended 31 December 2006 (based on 41 properties) and that the acquisitions are fully funded by debt

### **Tenant concentration**

#### Top 10 Tenants of the Entire Portfolio by Gross Revenue for the Month of December 2006



Pre-Acquisition (portfolio of 56 properties, including announced acquisitions)

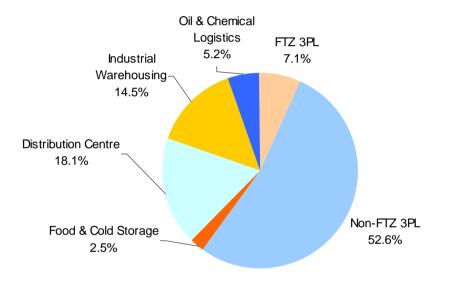
Post-Acquisition (portfolio of 57 properties, including announced acquisitions and Xi'an Seastar Distribution Centre)



### **Asset mix**

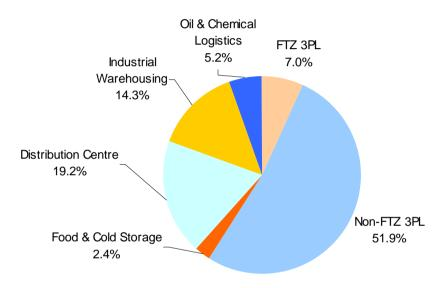
#### Before the acquisition

#### **Gross Revenue Contribution by Trade (Pre-Acquisition)**



#### After the acquisition

#### **Gross Revenue Contribution by Trade (Post-Acquisition)**

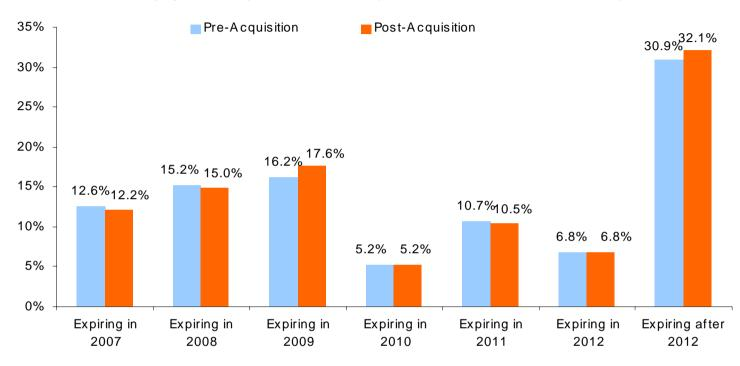


- (1) Pre-Acquisition (portfolio of 56 properties, including announced acquisitions); Post-Acquisition (portfolio of 57 properties, including announced acquisitions and Xi'an Seastar Distribution Centre)
- (2) Xi'an Seastar Distribution Centre has been classified under the "Distribution Centre" category
- (3) The charts' Gross Revenue figures are computed for the month of December 2006, assuming that all new acquisitions announced after December 2006 have contributed to the total gross revenue for the month



### **Average lease duration**

#### Lease Expiry Profile by Gross Revenue (for the Month of December 2006)



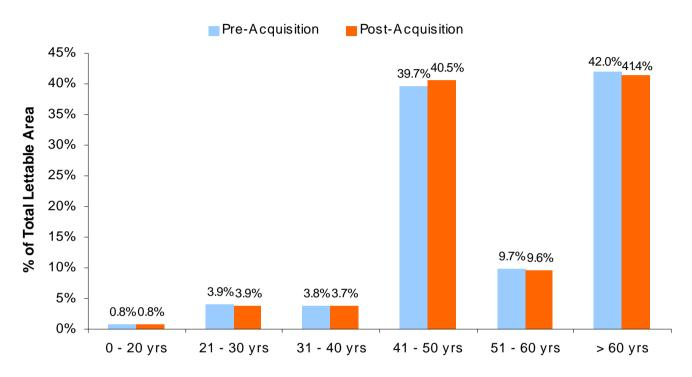
	Pre-Acquisition (56 properties)	Post-Acquisition (57 properties including Xi'an Seastar Distribution Centre)
Weighted average lease term to expiry	4.8 years	4.8 years

Note: 'Remaining years to expiry of underlying land lease' reflects year to expiry from 31 December 2006



# Unexpired lease of underlying land

#### Remaining Years to Expiry of Underlying Land Lease

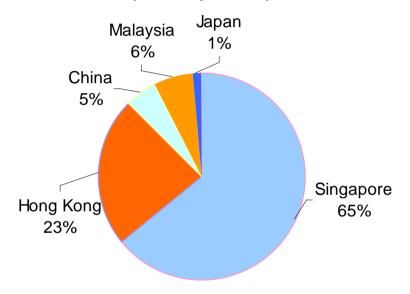


	Pre-Acquisition	Post-Acquisition
	(56 properties)	(57 properties including
		Xi'an Seastar
		Distribution Centre)
Weighted average of unexpired lease term of underlying land	81.0 years	80.7 years

## Geographical allocation of portfolio

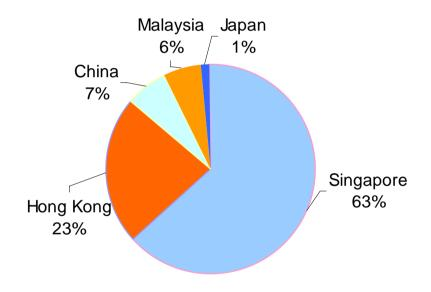
#### Before the acquisition

# Country Allocation - By Gross Revenue (Pre-Acquisition)



#### After the acquisition

# Country Allocation - By Gross Revenue (Post-Acquisition)



- (1) Pre-Acquisition (portfolio of 56 properties, including announced acquisitions); Post-Acquisition (portfolio of 57 properties, including announced acquisitions and Xi'an Seastar Distribution Centre)
- (2) The charts' Gross Revenue figures are computed for the month of December 2006, assuming that all new acquisitions announced after December 2006 have contributed to the total gross revenue for the month

### **Disclaimer**

The value of units in MapletreeLog ("Units") and the income from them may fall as well as rise. Units are not obligations of, deposits in, or guaranteed by, the Manager or any of its affiliates. An investment in Units is subject to investment risks, including the possible loss of the principal amount invested. Investors have no right to request the Manager to redeem their Units while the Units are listed. It is intended that Unitholders may only deal in their Units through trading on the SGX-ST. Listing of the Units on the SGX-ST does not guarantee a liquid market for the Units. The past performance of MapletreeLog is not necessarily indicative of its future performance.

This release may contain forward-looking statements that involve risks and uncertainties. Actual future performance, outcomes and results may differ materially from those expressed in forward-looking statements as a result of a number of risks, uncertainties and assumptions. Representatives examples of these factors include (without limitation) general industry and economic conditions, interest rate trends, cost of capital and capital availability, competition from similar developments, shifts in expected levels of property rental income, changes in operating expenses, including employee wages, benefits and training, property expenses and governmental and public policy changes and the continued availability of financing in the amounts and the terms necessary to support future business. You are cautioned not to place undue reliance on these forward looking statements, which are based on current view of management on future events.

- END -

